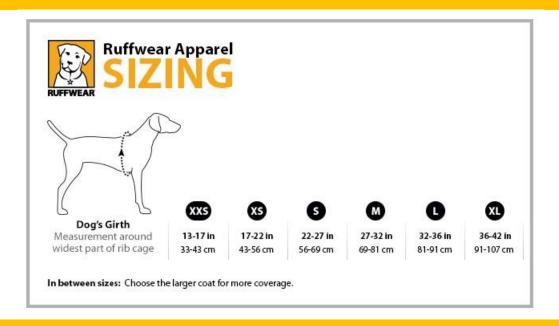


## **RUFFWEAR SIZE GUIDE**

## **RUFFWEAR JACKETS & COATS**



#### **RUFFWEAR DOG COLLARS**











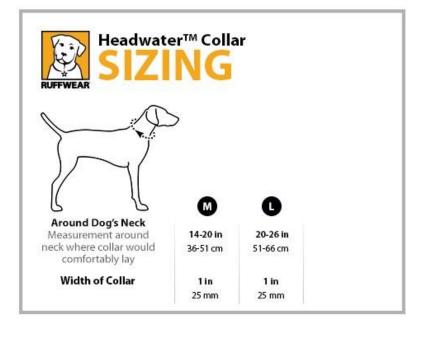
20 mm

25 mm

25 mm



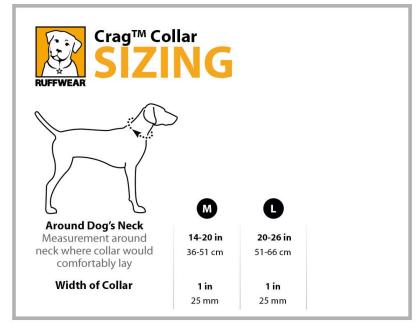
















## **RUFFWEAR DOG LEASHES**









**Diameter of Rope** 

Length of Leash

7 mm

10 mm

5 ft

1.5 m

**5 ft** 1.5 m







**Diameter of Rope** 

11 mm

Length of Leash

30 in

76 cm





## ONE SIZE

**Diameter of Rope** 

10 mm

**Length of Leash** 

5 ft

1.5 m





## ONE SIZE

Width of Webbing

1 in 25 mm

Length of Leash

3.5-6 ft

1.1-1.8 m





Length When Resting\*

Length When Extended\*

**Width of Tubular Webbing** 

Max Size of Waist-Worn Handle

\*with 8 in (20 cm) handle

M

C

7.3 ft

2.2 m

11 ft

**5.5 ft** 1.7 m

**7 ft** 2.1m

3.4 m

**0.78 in** 20 mm

**1 in** 25 mm

**42 in** 1 m **42 in** 1 m





## ONE SIZE

**Width of Webbing** 

Length of Leash

1 in

25 mm

6 ft

1.8 m





## ONE SIZE

Width of Webbing

15 mm

Length of Leash

2.5-4.25 ft

0.75-1.3 m







Length of Leash

(per side)

12-19 in

30-48 cm







**Stowed Around Neck** 

In Use As Short Leash

Adjustable from

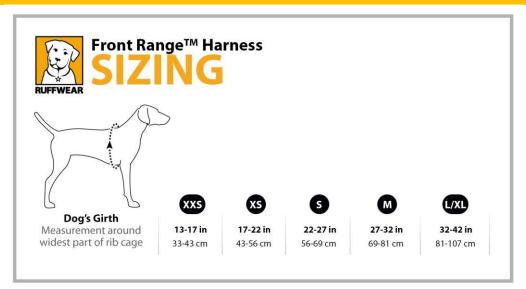
14-22 in (36-56 cm) collar sizes

20-27 in (51-69 cm) length

(depending on neck adjustment)

#### **RUFFWEAR DOG HARNESSES**

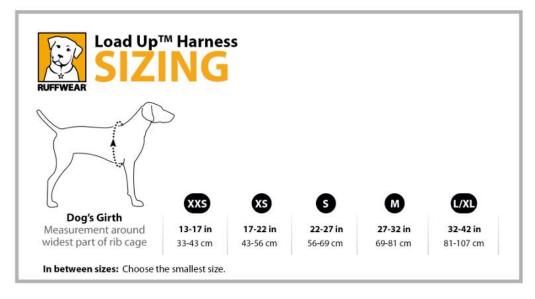












## **RUFFWEAR ACCESSORIES**

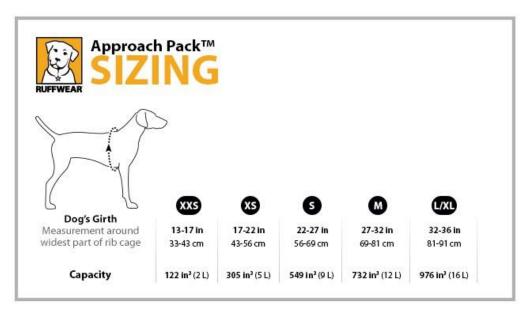











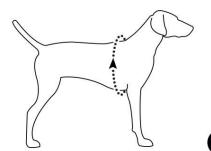












**Dog's Girth** Measurement around widest part of rib cage

Capacity

**22-27 in 27-32 in** 56-69 cm 69-81 cm

**195 in**<sup>3</sup> (3.2 L) **195 in**<sup>3</sup> (3.2 L)

0

**32-42 in** 81-107 cm

**195 in**<sup>3</sup> (3.2 L)








**Highlands Bed** 

FLAT STUFFED WEIGHT ONE SIZE

35 x 26"; 1.6" loft (89 x 66 x 4 cm) 12 x 5" (30 x 13 cm)

14 oz (400 g)









ONE SIZE

**Dimensions** 

HEIGHT **15.8** in x WIDTH **9.5** in x DEPTH **7.9** in 400mm x 240mm x 200mm

Volume

**10 L** 42 cups







#### TIPS FOR FITTING RUFFWEAR BOOTS

- Don't assume large dogs have large paws measuring is critical to ensure a proper fit!
- 2. Unlike human footwear, sizes are based on the width of th paw, not the length.
- 3. Ruffwear boots are designed to fit a dog's anatomy they're not designed to be worn at a right angle like human footwear.
- 4. The boots do not need to be pulled up past the carpal pad.



# Bark'n Boot Liners™

Bark'n Boots Size Range 2.0-2.25 in 51-57 mm 2.5-2.75 in 64-70 mm 3.0-3.25 in 76-83 mm



#### Paw Width Measurement across widest

across widest part of paw when bearing weight

#### GETTING THE RIGHT SIZE FOR YOUR DOG

- 1. Have your dog stand on a firm surface.
- 2. Place a piece of paper under a front paw.
- Lift dog's opposite front paw so that weight is placed firmly onto the paw being measured.
- Mark BOTH SIDES of weighted paw at its widest point on the sheet of paper.
- Measure that distance and choose correct boot size from the figures above. If you are between sizes, choose the smaller size.







**Paw Width** 

1.5 in 38 mm 1.75 in 44 mm 2.0 in 51 mm 2.25 in 57 mm 2.5 in 64 mm **2.75 in** 70 mm

3.0 in 76 mm 3.25 in 83 mm



#### **Paw Width**

Measurement across widest part of paw when bearing weight

#### GETTING THE RIGHT SIZE FOR YOUR DOG

- 1. Have your dog stand on a firm surface.
- 2. Place a piece of paper under a front paw.
- Lift dog's opposite front paw so that weight is placed firmly onto the paw being measured.
- Mark BOTH SIDES of weighted paw at its widest point on the sheet of paper.
- Measure that distance and choose correct boot size from the figures above. If you are between sizes, choose the smaller size.





**Paw Width** 

2.0 in 51 mm 2.25 in 57 mm .

2.5 in 64 mm 2.75 in 70 mm

3.0 in 76 mm 3.25 in 83 mm



### Paw Width

Measurement across widest part of paw when bearing weight

#### GETTING THE RIGHT SIZE FOR YOUR DOG

- 1. Have your dog stand on a firm surface.
- 2. Place a piece of paper under a front paw.
- Lift dog's opposite front paw so that weight is placed firmly onto the paw being measured.
- Mark BOTH SIDES of weighted paw at its widest point on the sheet of paper.
- Measure that distance and choose correct boot size from the figures above. If you are between sizes, choose the smaller size.